Alimak Group Quarter 2, 2016

Tormod Gunleiksrud, CEO Stefan Rinaldo, CFO

July 27, 2016

ALIMAK

Continued global expansion in challenging business environment

- Lower revenue reflecting slower order intake in Industrial Equipment and high comparison figure in Construction Equipment
- EBIT margin improvement in all business areas except Industrial Equipment
- Underlying growth in order intake when adjusted for Johan Sverdrup order (Q2 2015)
- Continued strong order intake in Construction Equipment



Market development – Q2

- Strong construction market in most geographies, both mature and emerging
- Opportunities in industrial segments such as Power & Energy, Ports & Shipyards and Chemicals
- Continued weak demand in upstream Oil & Gas and Mining
- Increased uncertainty from Brexit in European markets





Construction Equipment

- Strong growth in order intake supported by growth initiatives
- Strong demand for Alimak's full product range
- Increased EBIT-margin

Order intake

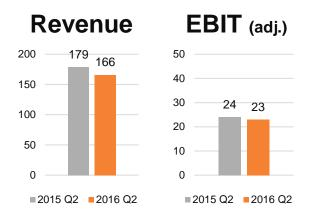
• 188 MSEK (119), +58%

Revenues

• 166 MSEK (179), -7%

EBIT (adj.) and margin

- 23 MSEK (24), -4%
- 13,6% (13,2)





Δ

Industrial Equipment

- Order intake and revenue impacted by weak Oil & Gas and Mining. Q2 2015 included the Johan Sverdrup order of 155 MSEK
- Growth initiatives addressing other industries continue to generate orders
- EBIT impacted by lower revenue and running costs for growth initiatives

Order intake

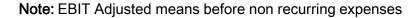
• 111 MSEK (277), -60%

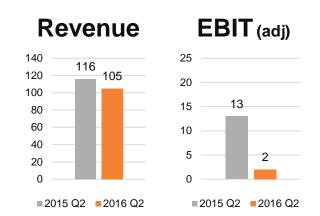
Revenues

• 105 MSEK (116), -9%

EBIT (adj.) and margin

- 2 MSEK (13)
- 1.5% (11.3)







Rental

- Order intake lower due to fewer project starts in Q2
- Improved EBIT-margin through higher utilisation and efficiency measures
- Strong sales pipeline and continued good opportunities in addressed markets

Order intake

• 83 MSEK (92), -9%

Revenues

• 82 MSEK (78), +5%

EBIT (adj.) and margin

- 9 MSEK (6), +46%
- 10.7% (7.7)





After Sales

- Order intake impacted by weak Oil & Gas and Mining
- Increased EBIT-margin as efforts to restore margin continue
- Growth initiatives to capitalize on construction and traction opportunities continue

Order intake

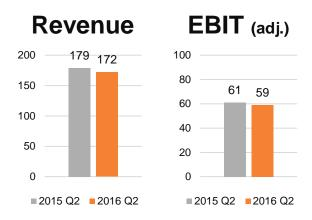
• 161 MSEK(175), -8%

Revenues

• 172 MSEK (179), -4%

EBIT (adj.) and margin

- 59 MSEK (61), -3%
- 34.4% (34.1)







Business Areas - Share of total Revenue & EBIT

Revenues Q2 2016 - share of group total (Q2 2015)




- Construction Equipment 32% (32%)
- Industrial Equipment 20% (21%)
- Rental 16% (14%)
- After Sales 33% (32%)

EBIT (adj.) Q2 2016 - share of group total (Q2 2015)



- Construction Equipment 25% (23%)
- Industrial Equipment 2% (13%)
- Rental 10% (6%)
- After Sales 64% (59%)



Group financials

III

Stefan Rinaldo, CFO

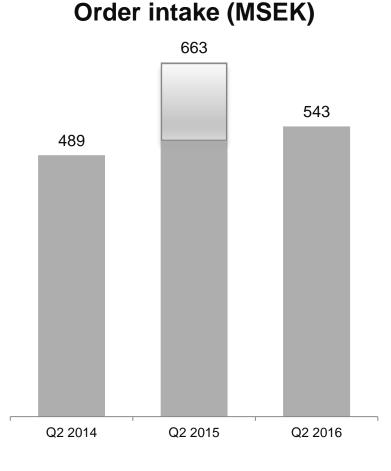
ALIMAK

Order intake Q2 2016

- Order intake 543 MSEK (663) -18%
 - -15% in local currencies
 - Underlying increase in order intake of 7%

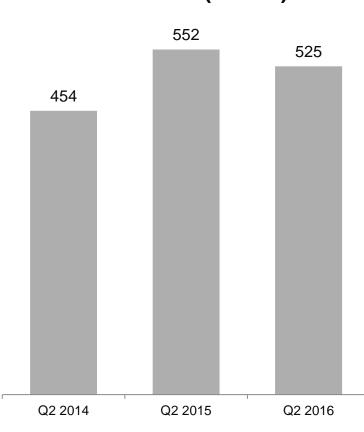


Johan Sverdrup order of 155 MSEK in Q2 2015



Revenues Q2 2016

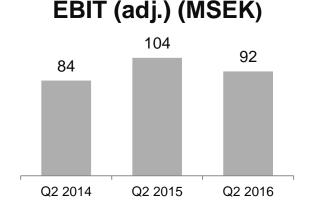
- Revenues 525 MSEK (552), -5%
 - -2 % in local currencies
- Revenue growth impacted by lower volumes in Industrial Equipment

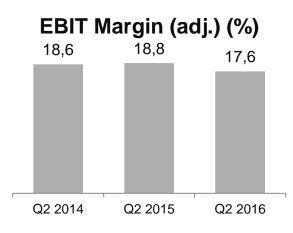


Revenues (MSEK)

EBIT (adj.) Q2 2016

- EBIT (adj.) 92 MSEK (104)
- Lower EBIT vs. last year due to:
 - Volume drop in Industrial Equipment
 - Impact on After Sales from Oil & Gas and Mining
 - Expenses from growth initiatives
- EBIT margin (adj.) 17.6% (18.8)

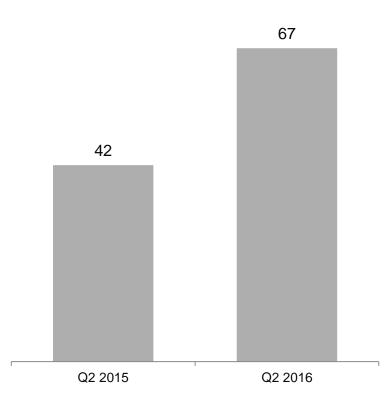




Cash flow and Net debt Q2 2016

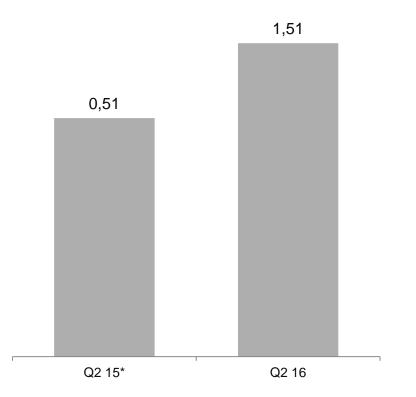
- Cash flow from operating activities 67 MSEK (42)
- Net debt 385 MSEK (532)
- Leverage (Net debt/EBITDA ratio) at 1,0 (1,6)





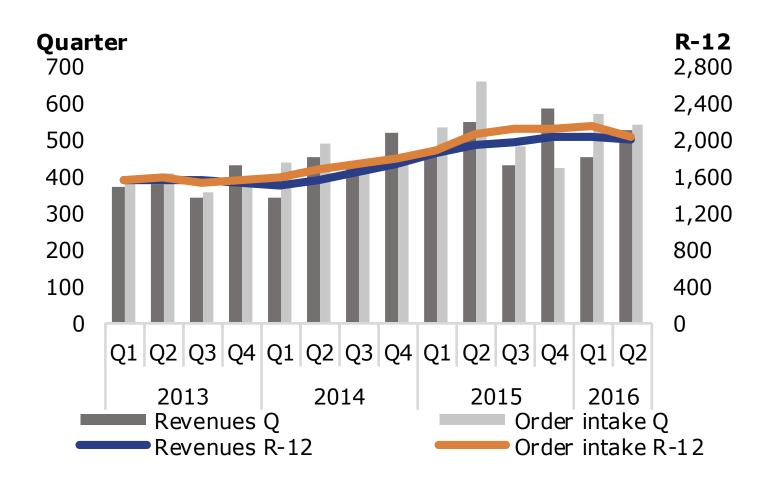
EPS Q2 2016

EPS (SEK) Q2

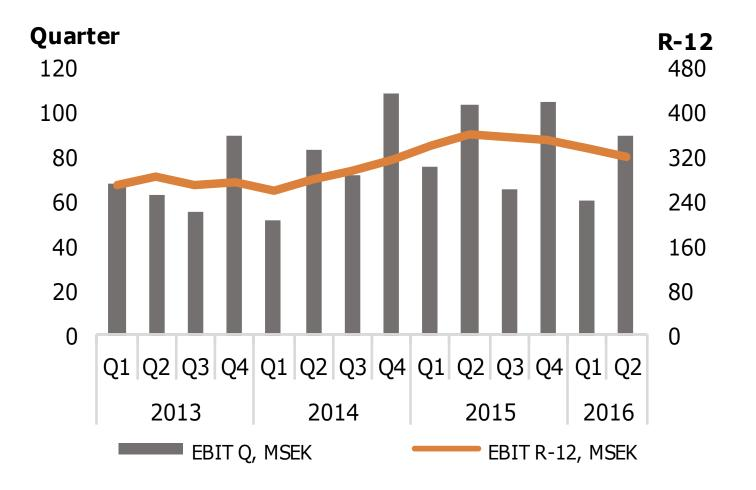


*Calculated based on the existing number of shares, 43,326,289

Order Intake and Revenue R-12, MSEK



EBIT (adj.) R-12





Outlook 2016

- Growth initiatives are running
- Challenging market conditions in Oil & Gas and Mining and increased uncertainty from Brexit
- EBIT margin during the second half of 2016 expected to be on the same level as in Q2 2016

